330T Series Pneumatic Gauge and Differential Pressure Transmitters

- 2 Year Warranty
- ±0.35% accuracy
- Low air consumption
- **■** Field-proven instrument
- Common secondary construction
- Unitized relay with push-to-clean orifice
- Light-weight
- Non-interacting span and zero

This is a force-balanced instrument transmitting 3 to 15 psig (20 to 100 kPa) signals proportional to gauge or differential pressure.



These transmitters offer precise measurement, reliable performance, and easy installation and maintenance.

PERFORMANCE SPECIFICATIONS

Output

20 to 100 kPa (3 to 15 psi)

Air Supply

140 - 155 kPa (20 - 22 psig) recommended 125 kPa (18 psig) minimum 175 kPa (25 psig) maximum

Warning: Use of a supply gas other than air can create a hazardous environment because o small amount of gas

continuously vents to atmosphere.

Air Consumption

0.34m³/hr (0.2 scfm)

Zero Elevation and Suppression

Elevation and suppression spring furnished on all models

Gauge (F):	Max. Elevation		Max. Su	Max. Suppression	
Catalog No.	kPa	psig	kPa	psig	
332T	-101.3	-14.7	970	140	
333T	-101.3	-14.7	4800	700	
Differential (D): Max. Elev	ation	Max. Su	pression	
Catalog No.	kPa	psig	kPa	psig	
332T	-700	-100	970	140	
333T	-3500	-500	4800	700	
	Upper R	ange Limit			
Catalog No.	kPa	psig			
332T	1000	150			
333T	5200	750			
(2	20 kPa) Zero	(3 psig Ou	tput)		
•	Mari Flat	4!	. Mar. C		

	Max. Ele	Max. Elevation		Max. Suppression	
Catalog No.	kPa	psig	kPa	psig	
334T	-100	-14.7	19 600	2800	
335T	-100	-14.7	36 000	5400	
336T	-100	-14.7	126 000	18,000	

Upper Range Limit 15 psig (100 kPa) Output

кРа	psig
14 000	2000
40 000	6000
140 000	20,000
	14 000 40 000

Vacuum Service Full Vacuum

Maximum Overrange Pressure

332T	1400 kPa (200 psig)
333T	7000 kPa (1000 psig)
334T	28 000 kPa (4000 psig)
335T	40 000 kPa (6000 psig)
336T	140 000 kPa (20,000 psig)

Maximum Static Pressure

332TD	14 000 kPa (2000 psig)
333TD	14 000 kPa (2000 psig)

Operating Temperature

Secondary -40° to 82°C (-40° to 180°F) Primary -40° to 177°C (-40° to 350°F)

Storage Temperature

-68° to 82°C (-90° to 180°F)

Accuracy

Calibration capability better than $\pm 0.35\%$ of Zero-based span. Includes conformity, hysteresis, and repeatability. Transmitters factory-calibrated better than 0.35% of span. (Note: 335T above 3000 psi and 336T above 15,000 psi spans are \pm 1% accuracy.)

Repeatability

0.1% to 0.2% of span depending on model selected.

Mounting Position

Universal; however, rezeroing may be required with some orientations.



ABB Instrumentation

PHYSICAL SPECIFICATIONS

Air Supply and Output Connections

1/4 internal NPT

Weight

332T and 333T - 2.7kg (6 lb) 334T, 335T, and 336T - 1.8 kg (4 lb)

Process Connections

332. 333T 1/2 in. internal NPT 334T. 335T. 336T 1/4 in. internal NPT

Gasket

Teflon¹ Silicate - ceramic filled

Housing

Corrosion-resistant, die-cast aluminum with baked enamel finish; fiberglass cover optional.

Mounting Bracket

Carbon steel universal mount for pipe mounting 30mm to 50mm (1 1/4 to 2 in.) or surface mounting.

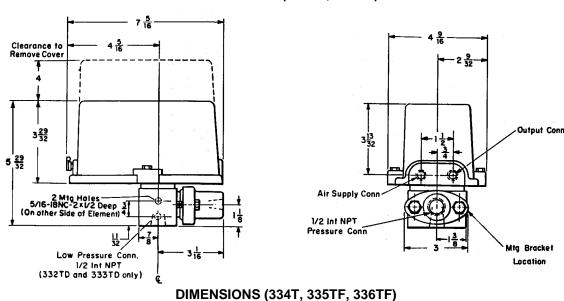
NACE (National Association of Corrosion Engineers)

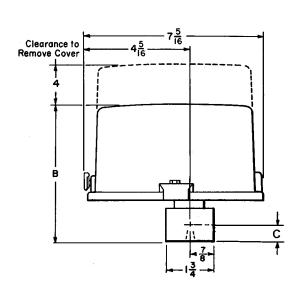
Interpretation of NACE Specification MR 01-75, latest revision, is that it applies only to process-wetted parts. Therefore, only the diaphragm, flanges and fittings, and adapters conform to this specification when the NACE form of transmitter is ordered. Bolts are not included since they are not process-wetted in normal usage.

All accessories may be ordered with NACE form of transmitter except SIS-172.

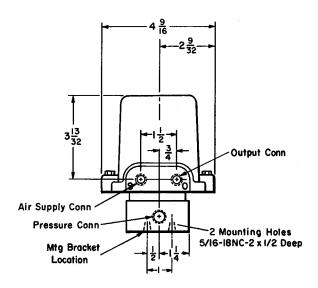
¹Trademark of E. I. du Pont de Nemours & Co., Inc.

DIMENSIONS (332TD, 333TD)





Catalog No.	В	С
334TF, 335T	5-9/16	5/8
336TF	6-15/32	11/16



ORDERING INFORMATION

330T SERIES PNEUMATIC GAUGE AND DIFFERENTIAL PRESSURE TRANSMITTER

1.Select one character or set of characters from each category and specify complete catalog number as per sample below.

2. Specify tagging if required. Tagging information can be provided on the exterior stainless steel plate

3. Specify calibration in psi or kPa.

Code No.	Description
332T 333T 334T 335T 336T	BASE NUMBER - 1st thru 4th characters Span adjustable from 70 to 700 kPa (10 to 100 psi) Span adjustable from 350 to 3500 kPa (50 to 500 psi) Span adjustable from 1400 to 14 000 kPa (200 to 2000 psi) Span adjustable from 4000 to 40 000 kPa (600 to 6000 psi) 00882 only Span adjustable from 14 000 to 140 000 kPa (2000 to 20 000 psi)
D F	ACTUATION - 5th character Differential pressure (two inputs). For 332TD and 333TD only. Gauge pressure (one input)
000 002 003 008	PROCESS WETTED MATERIAL - 6th thru 8th characters NACE form: Hastelloy C ¹ /316L SST for 332T (D, F) and 333T (D, F) only. Hastelloy C diaphragm, 17-4 pH SST body, Type 321 SST trim for 334TF and 335TF only. See NACE note for forms available 316 SST - for 332T (D, F), 333T (D, F), 334TF, and 335TF only Hastelloy C - for 332TF or 333TF only Type 17-4 pH SST - for 336T only
2 3 8	PROCESS CONNECTION MATERIAL - 9th character 316 SST; 332T (D, F), 333T (D, F), 334TF, 335TF only Hastelloy C - for 332TF and 333TF only Type 17-4 pH SST - for 334TF, 335TF, 336TF only
1 2	PROCESS CONNECTION - 10th character 1/2 in. internal NPT - for 332T (D, F) and 333T (D, F) only 1/4 in. internal NPT - for 334TF, 335TF, and 336TF only
	333TF00221 SAMPLE CATALOG NUMBER
(103)- (111) (283)-(287)	ACCESSORIES Add after catalog number. Example: 333TF00221(103) Air Sets refer to Price Sheet 7-1B. Air Sets
	NOTE: NACE forms available are: 332TF00021 or 031 332TD00021 333TF00021 or 031 333TD00021 334TF00082 335TF00082
(146) (277) (278) SIS-172 SIS-174 SIS-177 45P1098H	Mounting Bracket - Universal type, carbon steel. Includes U-bolts for 30 to 50 mm (1-1/4 to 2 in.) pipe or surface mounting Fiberglass reinforced cover and epoxy-coated subbase Fiberglass reinforced cover only Oxygen Service: cleaning, calibration, and packaging to ABB Instrumentation Standards (Not available on 334T, 335T, 336T or any NACE forms) Safety blowout disc on secondary Case purge Metal Identification Plate (316 sst tagging)
	. 33 5

¹Trademark of Haynes International, Inc.



The Company's policy is one of continuous product improvement and the right is reserved to modify specifications contained herein without notice.

©1996 ABB Instrumentation

SS-2-6 96.11

ABB Kent-Taylor Ltd. St. Neots Cambs. England, PE19 3EU Tel: (01480) 475321 Fax: (01480) 217948 ABB Instrumentation Inc.
P.O. Box 20550
Rochester, New York 14602-0550
Tel: (716) 292-6050
Fax: (716) 273-6207

ABB Kent-Taylor SpA 22016 Lenno Como, Italy Tel: (0344) 58111 Fax: (0344) 56278